



Manual of Processing Settings





Table of Contents

1	Steps for locating, adjusting and adding new processing settings to an administration	5
2	Processing rules	6
3	Fixed coding	6
3.1	1 When to use?	6
3.2	2 How it works?	6
3.3	3 Settings	6
3.4	Some examples of fixed coding invoices	7
4	VAT coding	11
4.1	1 VAT coding	11
4.2	2 How it works?	11
4.3	3 Settings	11
4.4	Advanced VAT setting for account code and contact	12
4.5	Some examples of VAT coding invoices	14
5	Article Coding	16
5.1	1 When to use?	16
5.2	2 How it works?	16
5.3	Settings	16
5.4	Things to keep in mind	17
5.5	5 When this rule won't work?	17
5.6	Some examples of article coding invoices	18
6	Specific Coding	22
6.1	1 When to use?	22
6.2	2 How it works?	22
6.3	3 Settings	22
6.4	Things to keep in mind	23
6.5	Some examples of specific coding invoices	24
7	Summary Coding	25
7.1	1 When to use?	25
7.2	2 How it works?	25
7.3	3 Setting	25
7.4	Things to keep in mind	27
7.5	Some examples of summary invoices	27
8	Investment coding	29
8.1	1 When to use?	29





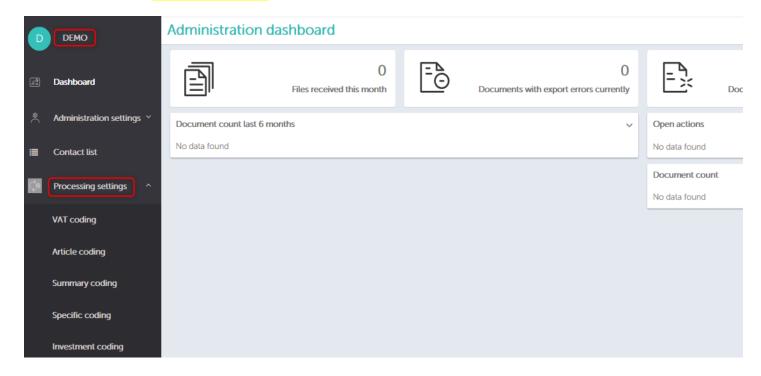
8.2	How it works?	29
8.3	Setting	29
8.4	Things to keep in mind	31
9	Kostenplaats	31
9.1	When to use?	31
9.2	How it works?	31
9.3	Setting	31
9.4	Things to keep in mind	33
10	Partner code	34
10.1	When to use?	34
10.2	2 How it works?	34
10.3	Setting	34
10.4	Things to keep in mind	35
11	Project code	36
11.1	L When to use?	36
11.2	2 How it works?	36
11.3	3 Setting	36
11.4	Things to keep in mind	36
12	Book always	37
12.1	What this (book always) means?	37
12.2	2 How can I set invoices to be booked always?	37
12.3	3 Limitations	37
13	Dual Contact Settings	38
14	Column splitting (extra lines per article)	39
14.1	What do we mean by column splitting and why it is required?	39
14.2	Are all invoices/contacts available for 'column splitting'?	39
14.3	B How to set up column splitting?	40
14.4	How will booking lines get created?	41
14.5	Examples of invoice formats that are eligible for column splitting	41
14.6	5 Limitations	42
15	Discount and other lines (extra lines per invoice)	43
15.1	When this function shall be used?	43
15.2	2 How to use?	43
15.3	B Discrepancy amount	43
15.4	Fixed amount	43



15.5	Percentage:	43
15.6	Limitations	44
16	Inter-company transactions	45
16.1	When to be used	45
16.2	How this works?	45
16.3	How this works in SBQ	45
16.4	SBQ Setting	45
16.5	Limitations	46
16.6	Some examples	47
16.7	Settings required in Twin field	51
16.8	What you will see in Twin field	52



- 1 Steps for locating, adjusting and adding new processing settings to an administration
 - ✓ Select the administration from top left of the screen
 - ✓ Click on TAB 'Processing settings' to see all processing settings of the selected administration





2 Processing rules

3 Fixed coding

3.1 When to use?

- Relation is always booked on the specified account code irrespective of the VAT/items on the invoices.
- Invoice may have 2 or more VAT on it but still needs same account code for each VAT category.

3.2 How it works?

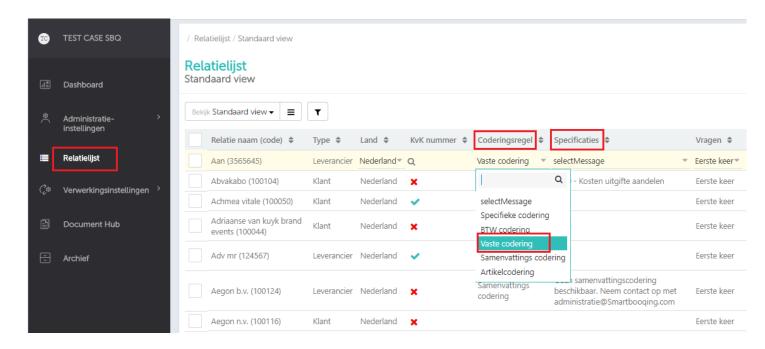
- Total amount (incl. VAT) is booked as 1 line along with VAT that's present on the invoice / as per VAT setting
- If invoice has more than 1 VAT %; then each VAT line is booked separately but on the same account code. See invoice example below



- VAT % of invoice will be used
- Lines with different VAT % will not be booked on one line but separate lines with appropriate VAT% and one fixed account code

3.3 Settings

- Select the administration, go to 'contact list'
- Select / search the contact
- Double click to go into the edit mode.
- Select the desired rule from the drop down in column 'coding rule' and provide 'specification'.





3.4 Some examples of fixed coding invoices

Debiteur nr: 8517 FACTUUR Btw. Nr: Tel: 0573-255525 Betaalwijze: Automatisch incasso RA						Fact: Route Route	Factuur nr: 13767576 Factuur dat.: 04-04-2013 Route nr: Route naam: ContactPers.:					
AAH^.	EENHEID	ARTH	R OMSCHRI	JVING			VERPA	KKING	Bruto PRIJS		BEDRAG	
-1 s	doos	40221				fact. nr. Chun			45, 57	45,57	-45, 57	
~		***************************************			,							
					staff	el- Bet.	kortin	g	% =			
				Laag Hoog	B. T. W. B. T. W.	6,00% 21,00%	van	Emba I	0,00 =		-45, 57 -2, 73 0, 00 0, 00 -48, 30	

Processing setting	Accounting entry as processed by Smartbooqing
Fixed codingAccount code: 7200	 7200: € -45.57 (cost) 1560: € -2.73 (VAT paid) Payable/creditors: -48.30 (payable to supplier)



	Va				
Artikelomschrijving				Totaal	
Contractnummer: 60085647 / CORRI	ECTIE BONUS			135,12	
Periode 01.02.2013 TM 10.04.2013					
			1		
			+		
er Sude State	Totaal zonder BTW:		-	135,12	
and American (1987)		6,00 % van	135,12		
an Samue (1 80)	Totaal zonder BTW:	6,00 % van	135,12	135,12 8,11 8,11	

Processing setting	Accounting entry as processed by Smartbooqing
Fixed codingAccount code: 4400	 4400: € 135,12 (cost) 1560: € 8,11 (VAT paid) Payable/creditors: 143,23 (payable to supplier)



Factuur Mobiel 8 april 2013 140518617 Factuurdatum Klantnummer 1\52 Factuurnummer Uw rekeningnummer 327310669 140518617.52 Factuurkenmerk Vragen over uw factuur kpn.com/zakelijkefactuur Rekeningnummer KPN 29225 € 15,13 Totaal (incl. btw) Het bedrag wordt omstreeks 15 april 2013 automatisch van uw rekeningnummer 327310669 overgeschreven naar rekeningnummer 29225 van KPN-Mobiel te Groningen. 12,50 Total excl. btw 2,63 Btw 21% over 12,50 15,13 Samenvatting Abonnement 1 x Mobile Pay 12,50 12,50 Totaal excl. btw 12,50

Processing setting	Accounting entry as processed by Smartbooqing
Fixed codingAccount code: 4850	 4850: € 12,50 (cost) 1560: € 2,63 (VAT paid) Payable/creditors: 15,13 (payable to supplier)





207,11 5,96 22,65
22,65
28,61
235,72
20,00
215,72
_

Processing setting	Accounting entry as processed by Smartbooqing				
■ Fixed coding	■ 7500: € 107,85 (cost), <mark>21%</mark>				
Account code: 7500	■ 7500: € 99,26 (cost), <mark>6%/9%</mark>				
Discrepancy: 7000	■ 7000: € -20,00, (Discrepancy)				
	■ 1560: € 5,96 (VAT paid)				
	■ 1560: € 22,65 (VAT paid)				
	Payable/creditors: € 215,72 (payable to supplier)				



4 VAT coding

4.1 VAT coding

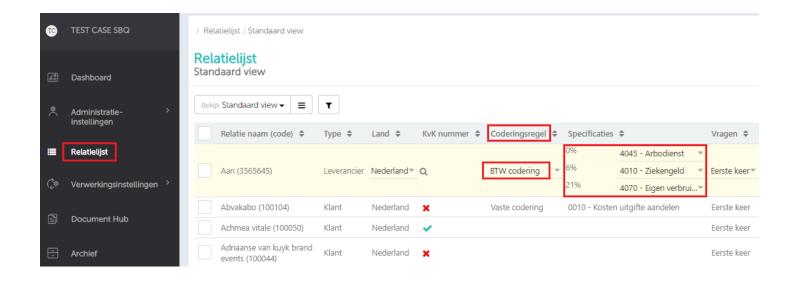
- Invoice is booked on account codes based on the VAT specified on invoice. E.g. total of all items of 6%/9% VAT is booked on 1 code and items of 21% VAT are booked on 1 code.
- Invoice must specify aggregate amount for different VAT% clearly in readable manner

4.2 How it works?

- If invoice has 3 different VAT % then 3 lines are created and given account codes that are defined in the relation setting.
- VAT code will be taken as per BTW Scheme defined in sub menu 'BTW Coding'

4.3 Settings

- Select the administration, go to 'contact list'
- Select / search the contact
- Double click to go into the edit mode.
- Select the 'vat coding' from the drop down in column 'coding rule' and provide 'specification' for each VAT % separately.





4.4 Advanced VAT setting for account code and contact

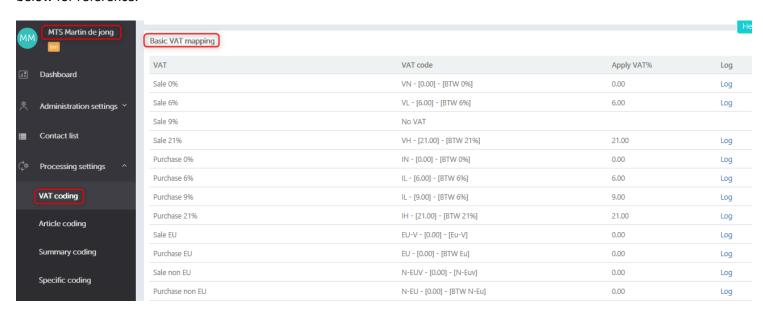
Basic vat mapping

- You can see the list of mapped vat codes for sales and purchase.
- Many accounting system has maintained category of vat like 'purchase vat' / 'sales vat' / 'EU '/ 'Non EU'. In SBQ also the vat codes get mapped to proper category automatically, and you can edit it later. Based on this mapping invoice will get applied for accurate vat code.

To check basic VAT mapping of administration:

Steps:

On the administration page click on 'Processing settings '>> click on 'VAT coding' > 'Basic VAT mapping'. See the screen below for reference.



If you want to set specific vat code as irrespective to above generic setting, you can set for two different criteria:

- 1. VAT mapping for account code
- 2. VAT mapping for contact



VAT mapping for account code

Vat code get applied for bookings falling under specified account code.

Steps to add setting:

Processing setting > click on VAT coding > VAT mapping for account code > Click on (+New) > Select Account > Set VAT from list > Click on (Create). See the screen below for reference.

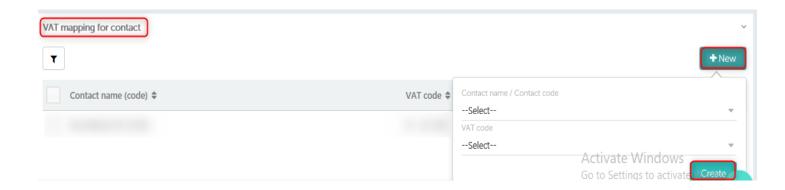


VAT mapping for contact

Vat code get applied for bookings falling under specified relation.

Steps to add setting:

Processing setting > click on VAT coding > VAT mapping for contact > Click on (+New) > Select relation > set VAT from list > Click on (Create). See the screen below for reference.



Note – If one invoice falling under both criteria above then Account code setting will be leading.

On whole booking lines it will apply relation vat code, but for lines having set account code get booked on vat set for account code



4.5 Some examples of VAT coding invoices

						Fa	ct	uur			
Artikelnr	VP	Inh.	EH	Omschrijving		Aantal		Prijs	Bedrag	Btw	cc
282.74566	sı	1200	GR	HAZELNOOT BONBONS TOEFVERPAKKING	/HANOS	2	dis flect	10,65	21,30	LG	04
343.00800	BK	500	GR	AARDBEI HOLLAND	/HANOS	1	Artist.	4,95	4,95	LG	04
343.00000	DIC	500	0.0	ELSANTA GROOT							
345.48393	ST		- 1	KIWI ITALIE	/HANOS	6		,40	2,40	LG	0
380.02107	51		ST	[12:20] [10:20] [10:20] [10:20] [10:20] [10:20] [10:20] [10:20] [10:20] [10:20] [10:20] [10:20] [10:20] [10:20]	/HANOS	3,118	3	16,50	51,45	LG	
381.39014		-		ZALMFILET NOORS M/V	/HANOS	1,586	5	12,35	19,59	LG	0
2.33014				TRIM C VAN 4/5							
381.67707			KG		/HANOS	1,728	3	18,10	31,28	LG	0
383.22208		١,		KREEFT 500/600 CANADA	/HANOS	2,862	2	26,50	75,84	LG	0
384.06001				COQUILLES VLEES POT	/HANOS	1		22,95	22,95	LG	0
384.00001		•		UNSOAKED V&S							
384.24205	MD	25	ST	OESTERS PLAT 3/0	/HANOS	1		29,25	29,25	LG	
402.11823			L	SLAGROOM M.SUIKER35%	/HOLLAN	6		3,65	21,90	LG	0
600.65329				HANDDOEK HANOS NAT.	/SELECT	1		34,50	34,50	HG	C
600.65329	טט		, PK	C-VOUW 1-LGS 180VEL							
602.07078	KF	100	ST	KOFFIEBEKER 180CC WT.	/NIVERK	2 1		2,40	4,80	HG	. (
602.07078	K	100	, 51	KARTON							
				Totaal aantal colli		29,27	0 , , ,				
						Totaal ex	ral hts	<u>,</u>	320,21		
					000 01	IUCAAI EX		•	16,85		
			(6,0 % BTW OVER 21,0 % BTW OVER	280,91				8,25		
						Totaalbed		,	25,10		

Processing setting	Accounting entry as processed by Smartbooqing
 VAT coding 21% = 7000 6% /9% = 7100 0% = 7200 	 7000: € 39,30 (cost of 21% VAT items) 7100: € 280,91 (cost of 6% /9%VAT items) 1560: € 8,25 (21% VAT paid) 1560: € 16,85 (6% VAT paid) Payable/creditors: € 345,31 (payable to supplier)



```
Subtotaal = -66,15


Laag B. T. W. 6,00% van -47,53 = -2,85

Hoog B. T. W. 21,00% van -18,62 = -3,91

Totaal Emballage = 0,00

Totaal = -72,91
```

Processing setting	Accounting entry as processed by Smartbooqing
 VAT coding 21% = 6000 6%/9% = 6100 0% = 6200 	 6000: € -18,62 (cost of 21% VAT items) 6100: € -47,53 (cost of 6%/9% VAT items) 1560: € -3,91 (21% VAT paid) 1560: € -2,85 (6% VAT paid) Payable/creditors: € -72,91 (payable to supplier)



Processing setting	Accounting entry as processed by Smartbooqing
 VAT coding 21% = 5000 6%/9% = 5100 0% = 5200 	 5100: € 1053,43 (cost of 6% VAT items) 1560: € 63,21 (6%/9% VAT paid) Payable/creditors: € 1116,64 (payable to supplier)



5 Article Coding

5.1 When to use?

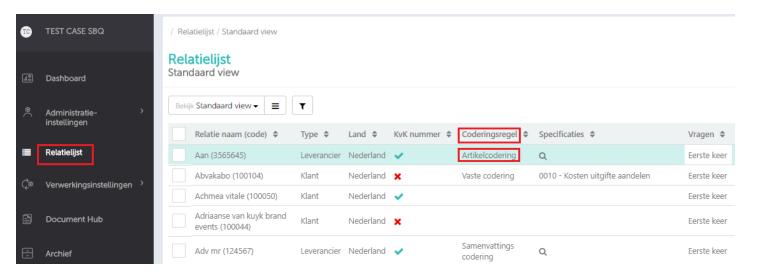
- Invoice needs to be processed as per items purchased i.e. invoice amount needs to be split on multiple lines as per the articles mentioned on it.
- Each article/item purchased must be read and given account codes accordingly

5.2 How it works?

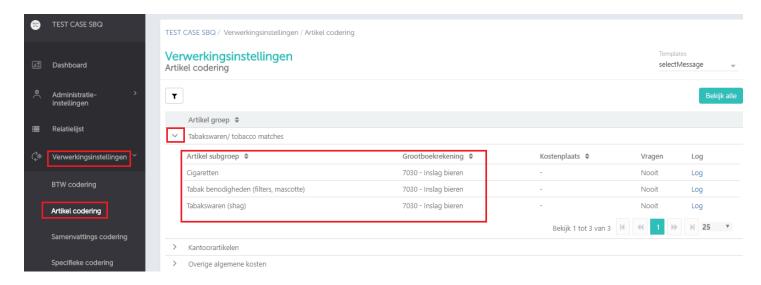
- System relates the article on invoice to the product groups and assigns account code as per the mapping explained above. Each line on the invoice is read by SBQ.
- What you see in your accounting system: Articles that are coded on similar account codes are grouped together while sending these invoices to Accounting system.
- What you see in your accounting system: Articles that are not grouped as above will see the actual article line description appearing on the invoice in the Accounting system

5.3 Settings

- Select the administration, go to 'contact list'
- Select / search the contact
- Double click to go into the edit mode.



- Go to the Article coding settings
- Select appropriate account code against the article groups
- You can also do the setting for Review notification.
- Give Cost code, if required.
- Settings made as in How, when and by whom the mapping Mappings was changed is also displayed here in the Logs.



5.4 Things to keep in mind

- If same product can have different codes on many occasions; then such products must be marked ON Review notification and given the desired account code when it comes on review page.
- Article coding can't be applied for every invoice where it needs to be split on lines. It shall be applied only when real world items/services are bought. Name of item must be a generic name which can be identified to a particular product easily.
- An item is once recorded in a product group of Smartbooqing and it will get the account code as per the mapping to any other administration that's why article coding is a very special processing rule.

5.5 When this rule won't work?

• If invoice needs to be split on lines as per article number – then it's not article coding but it's a specific setting.




Items mentioned on the invoice are not routine/general items OR they can't be identified to a product easily



5.6 Some examples of article coding invoices

Ma Factuu	ikro	ABN AMRO JOSEPP NICOLEGAS BOL SEAN: NL 71 Makro Vestiging Duiven Kielwgraaf 28, 6921 RJ Duive	ABNA 0449 2375 16 BIG	37.516 ABNANI2A	Telefax: 0174-29	Center 0 AD Wateringen 025300 (0,25 per min.
Naam bedrijf Nummer	0611774073070	7031AV WE		4 15500	09/09/09/09/09/09/09/09/09/09/09/09/09/0	actuur. urrmer
Aantal of gewicht	Artikeinummer	Artikelomschrijving	Prijs/stuk of prijs/kg	Stuks per eenheid	Prijs/collo t w	Bedrag
12 1 1 1 1 1 1 1	8722200957541 AA 872220057527 AA 8722200757527 AA 54490000 CO 330135 MII 8713300073347 EX	SCAFE CAPPUCCINO 125GRAM 1 DRINK ISOTONE 33CL. DRINK HIGH ENERGY 33CL. DRINK HIGH ENERGY 33CL. DCA-COLA 0,2L. ES STATIFGHLD FRIS E 5.00 X DIRAN ENERGY CRANB. SPORTD. TRAN ENERGY CRANGE SPORTD. RSSINAASAPPELEN BRASTL 18X	0,4 0,4 0,2 33CL 0,5 33CL 0,5	24 FI 5 24 FI 6 24 FI 7 24 FI 1 1 SI 7 24 FI	11,76 10,89	





Sligro bv, postbus 47, 5460 AA Veghel KvK Eindhoven 171.69.910 BTW-nr NL 005849160B02 RABO 34.93.20.772 IBAN NL35RABO0349 3207 72 SWIFT/BIC-code RABONL2U



FACTUUR

								_		4		
(П		facturist(e)		blad
75	91816							Ь		KINK HJM		1
(Ι'	actuurdatum			rekenpunt
								_	17-11-2	009 82	20916	KASSA5
artikei			oeleverd	verpakking	inh			B	E.M	- €		€
artiket	groep	Destero	gelevero	verpakking	Inn	000	omschrijving	W		prijs		bedrag
124	1197			12	ŔΚ	125	GR NESCAFE CAPPUCCIND SACHE	ts	L	24,	95	24,95
124	1197			12	₽K	125	GR NESCAFE CAPPUCCINO SACHE	ŤS	L	24,	95	24,95
124	1197			1 12	ÞΚ	125	GR NESCAFE CAPPUCCINO SACHE	ŧts.	L	24,	95	24,95
97	7162				#S	800	ST NATRENA CLASSIC ZOETJES NAVULVERPAKKIN	łĠ	L	6,	85	6,85
	257				ŧι		CL AA DRINK HIGH EMERGY, FLES	П	L	10,	95	54,75
	3531			-	₿S	3	KG ALEX MEIJER SUIKERSTICKS 600)	¢\$G	L *	6,		6,10
	3515			-	ÞS	1,5	KG ALEX MEIJER CREAMERSTICKS 600X2,	56R	L *	8,	20	8,20
438	265				ŧι		CL AA DRINK ISOTONE, HERSLUITBARE PETFLES	ijΈ	L	11,		11,00
9	66		;	T -			LT DOUWE EGBERTS CAFITESSE MEDIUM ROAST	1	L	51,		102,50
348	630			24	ŧι	33	CL AA DRINK MULTI-NINE, HERSLUITBAAR FLES	ĴΈ	L	11,	95	11,95
	5075				\$T		GR BALISTO MUESLI	П	L		90	7,90
	6023			1	\$1		GR SNICKERS		L	14,		14,20
	512				PΚ		RL PROPIA TOILETPAPIER 2LGS 200VEL NATURE		H *		50	9,50
	9527			1	fL.		CL EXTRAN REFRESH CITRUS, PET-FLES SPORTE	ØΡ	L	14,		14,25
	443				ks		NL AMBI PUR AIR FRESH WATER & MINT	П	H	2,		2,70
	1443			-	BS		ML AMBI PUR AIR FRESH WATER & MINT		H	2,		2,70
	863			1 -	ŖΚ		GR PICKWICK THEEZAKJES GROEN+CRAMB. 80X1,			5,		5,50
	359			1 -	ęκ		GR PICKWICK THEEZAKJES KERSEN 80)	(56	L	5,		5,50
131	699			24	ŧS	50	CL COCA-COLA LIGHT FLESJE	1	L	8,		8,0\$
l				1	I.		Emballage	1	0	5,		5,00
198	603			24	۴s	50	CL, COCA-COLA REGULAR FLESJE	1	L	8,		8,05
l				1			Emballage	1	0	5,		5,00
	548			1 1	ŖΚ		ST CALGONIT TABS CLASSIC	1	Н	13,		13,9\$
736	151			6	ķς	1,5	LT COCA-COLA LIGHT, PET-FLES	1	L	8,		8,60
1				1			Emballage	1	0	1,	50	1,50
l												- 11
OVE	RZICHT	BONUS	SZEGELS:					١.				- 11
							Zegels Totaalbedrag:	3	bonusz	egel(s)		- 11
1							TOTAGE boods in month on	Ť.	h			
							TOTAAL heeft u recht op:	3	Donusz	egel(s)		



Lidl	
Ape 1 doorn	
Kanaal Noord 21-22a-23	
7311 PK Apeldoorn	
, all the hadden	EUR
Basmati rijst	1.59
Pizza salami	4.19
H. Melk halfvol	5.64
12 X 0.47	0.04
Kristalsuiker	0.05
Kristalsuiker	0.65
Kristalsuiker	0.65
	0.65
Kr. alsuiker	0.65
Lamssteaks	4.99
Douchekop 35523	6.99
Schnitzels	4.99
Schnitzels	4.99
Minute steaks gemar.	3.49
Tafelmargarine	0.75
Tafelmargarine	0.75
Macaroni 500g	0.35
Macaroni 500g	0.35
Spaghetti	0.39
Spaghetti	0.39
Verpakte Spruiten	0.89
Verpakte Spruiten	0.63
Noorse zalmfilets	2.79
Noorse zalmfilets	2.79
	2.79 2.79
Noorse zalmfilets	2.79
Noorse zalmfilets	2.79
Handsinaasappels	1.99
Nir 'a 5 kg Uie. 2kg	1.69
U1e. Zkg	0.65
Chicken wings	2.49
Chicken wings	2.49
Mandarijnen 1kg	1.29
Rookworst	0.95
Rookworst	0.95
Bit- en borens 25985	9.99
Nicola 5 kg	1.69
Patates frites	1.69
Griekse kaas	1.29
Kaas gerookt	2.39
Kaas gerookt	2.39
Gouda jong gesneden	1.30
Mosterd gesorteerd	0.49
Gouda extra oud	1.79
Boerenmetworst ges.	
Italiaanse salami	0.99
	2.49
Italiaanse salami	2.49
Gelderse worst	0.89
Achterham	1.35
Cashewnoten	2.95
Koffiebonen	3.49
Suikerpinda's	0.65
- Charles -	







6 Specific Coding

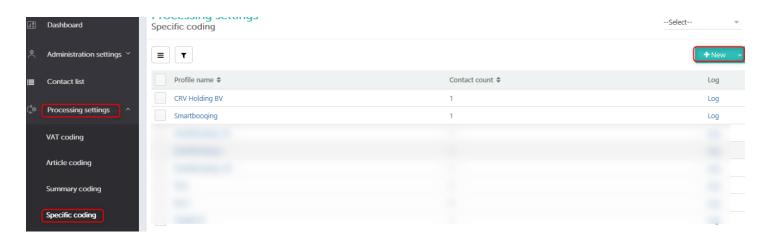
6.1 When to use?

- Invoice is booked as per specific instructions needed for that particular document.
- Invoice needs to be processed as per words/keywords appearing in rows of the table that mentions details of items

6.2 How it works?

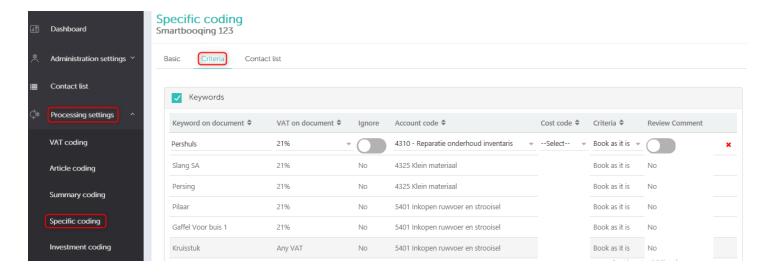
- Create new profile and apply it to a particular relation
- Invoice will be booked on multiple lines as per the setting mentioned in created profile
- Words/keywords and VAT % mentioned on the profile are matched on the invoice area where details of items are mentioned.
- If mentioned keywords are not matched OR do not exist, then such lines are marked for the review comment.

6.3 Settings

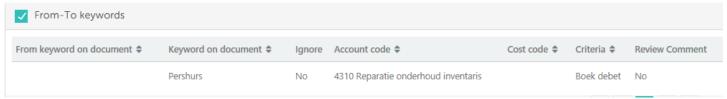


- As shown above, you can go to the Specific Coding section from left hand side options panel using 'Processing Settings'. (Login>>Select Admin>>Processing Settings>>Specific Coding).
- Choose the option if you want to do this setting based on Keywords From-To, by giving a range) or for any particular keyword (and follow below steps)
- Enter the profile name
- Enter the keyword on invoice
- Select the VAT%
- Ignore button turn ON/OFF (If this button is turned ON then the line for this keyword will be ignored, i.e it will not be processed and the same line will not be visible anywhere).
- Select the Account code where you want to book this keyword on
- Select the cost code, if any (Cost code is not mandatory)
- Select criteria (book +ve, book –ve or book as it is)
- Review Notification ON/OFF

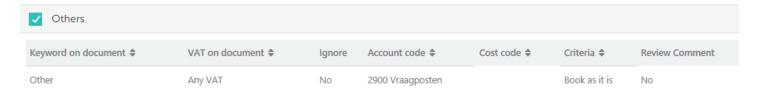




Give a range for creating a profile From- To keywords-



Create a profile if there is an another keyword



6.4 Things to keep in mind

- Keywords can be classified as per VAT also. Article 9905 with VAT 6% /9% and article 9905 with VAT 21%, both can be added to the profile
- If VAT is also added in the profile system will look for the keyword appearing along with the mentioned VAT (e.g. keyword 'Pilaar' and VAT is 21% system will look for Pilaar with 21% and give the code)
- If VAT chosen as any vat system will look for the keyword and give the code. VAT will be taken as per invoice
- Keywords must be filled in carefully system may not process the line if keywords are not types properly while creating the profile
- Lines with new keywords will get processed automatically as per "other" keyword settings unless the applicable profile is updated for such lines
- Lines which need to be ignored (lines that appear in between the keyword lines) must be mentioned on the
 profile; otherwise those lines are also considered and so they get processed as per "Other" setting in profile.
 e.g. sub totals, other lines that are not needed for processing.
- NOTE: amounts must also appear in rows that too in the same line of the keywords mentioned in the profile. System will not take amounts lying anywhere else on the invoices.



6.5 Some examples of specific coding invoices

Invoice needs to be processed as per words/keywords appearing in rows of the table that mentions details of items bought/sold

	Waarderings	Verk.wrd	Verk.wrd	Marge	Marge	Netto waarde	BTW tarie
	klasse	incl.BTW	excl.BTW	(%)	(bedrag)		
908 Boeken		5.334,10	5.032,09	41,22%	-2.074,40	2.957,69	6,00
9908 Boeken		276,18	231,89	5,34%	-12,38	219,51	19,00
9909 Tijdschriften		-50,00	-50,00	0,00%	0,00	-50,00	0,00
9909 Tijdschriften		2.433,20	2.295,55	25,50%	-585,35	1.710,20	6,00
909 Tijdschriften		5,50	4,62	16,23%	-0,75	3,87	19,00
911 Tabakswaren		1.385,40	1.385,40	6,17%	-85,54	1.299,86	0,00
911 Tabakswaren		25,00	21,01	52,88%	-11,11	9,90	19,00
912 Telefoonkaarten		120,00	120,00	5,82%	-6,98	113,02	0,00
915 Niet handelsgoederen		0,06	0,06	0,00%	0,00	0,06	0,00
915 Niet handelsgoederen		108,56	91,23	0,94%	-0,86	90,37	19,00
916 Cartridges		549,30	461,61	33,74%	-155,74	305,87	19,00
917 Dagbladen		207,10	195,33	32,82%	-64,10	131,23	6,00
918 Boeken S&W		14,90	14,06	25,25%	-3,55	10,51	6,00
928 Reclame folderkosten		297,60	250,08	0,00%	0,00	250,08	19,00
932 Diversen		-10,00	-10,00	0,00%	0,00	-10,00	0,00

Aantal	Artikelnum	mer Omschrijving	Prijs EUR	Totaal EUR
3	BTG	Bedel Tegen Geweld	13,90	41,70
3	BTGD	Bedel Tegen Geweld Donatie	10,00	30,00
3	PUP	Adopteer Een Pup Bedel	13,90	41,70
3	PUPD	Adopteer Een Pup Bedel Donatie	10,00	30,00
3	AFB	Astma Fonds Bedel	13,90	41,70
3	AFBD	Astma Fonds Bedel Donatie	10,00	30,00
3	DB	Dierenbescherming Bedel	13,90	41,70
3	DBD	Dierenbescherming Bedel Donatie	10,00	30.00
3	SANB	Stop Aids Now Bedel	13,90	41,70
3	SANBD	Stop Aids Now Bedel Donatie	10,00	30,00
6	AUB	Autisme Fonds Bedel	13,90	83,40
6	AUBD	Autisme Fonds Bedel Donatie	10,00	60,00



7 Summary Coding

7.1 When to use?

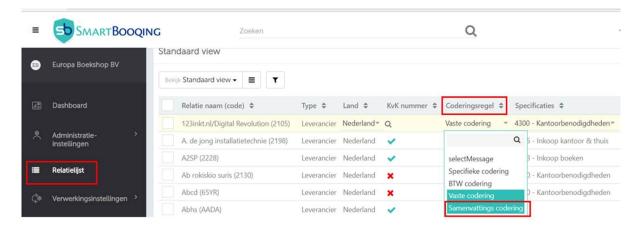
- Vendors mention summary of items sold on their invoices e.g. some supermarkets.
- Such invoices are processed on multiple lines as per the summary of items bought that is mentioned on the first
 or last page of such invoices (Summary mentioned is always category wise say cleaning items, groceries, office
 supplies etc. Hence it makes sense to use that summary instead of looking into each item in the same category)

7.2 How it works?

- SBQ stores vendor wise summary groups (done by SBQ)
- These summary groups are mapped with product groups of SBQ (done by SBQ)
- Hence summary groups get account codes as per PG mapping. (go to Processing settings Article coding)

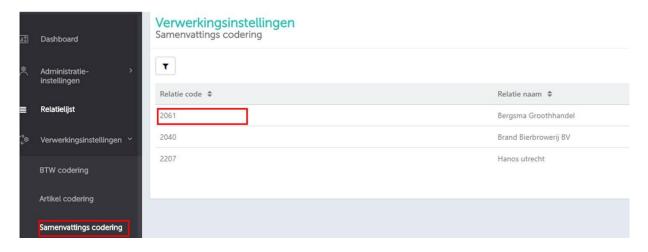
7.3 Setting

- Go to 'contact list'
- Select/ search the contact
- EDIT column 'coding rule'
- Select option 'specification'
- If the contact is not set up for summary based processed, in our backend. Then you will need to write us about it with sample invoice of that contact.



Once you have the Summary coding profile added, you can go to the option Summary coding (Processing settings>>Sumery coding) and you will find the added profiles to it as shown below-





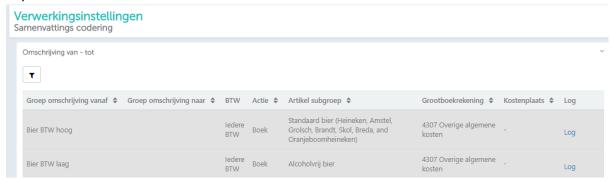
Clicking any of the profiles, you can go to the edit mode of that profile. You can edit the profile based on two things-

- 1. From-To keyword
- 2. Other



From- To keyword:

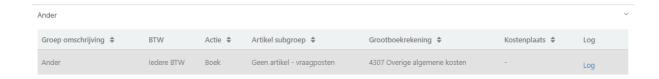
In this setting, there is a range given from X keyword to Y, where you can choose any of the account codes. So with this setting the entire range which has been given will be booked on that certain account code. Any time you can edit the account code by double click on it and choose the desired account code from the drop down. Here you can set single keyword also.



Other:

Using this setting you can define the account code for the other keywords which are different from the given range. So if there is any keyword which is not falling in the range given From-To option then that kind of item will be booked on the Account code given in the Other section as shown below.





7.4 Things to keep in mind

- Invoices must have summary mentioned on 1st or last page
- Each summary group on invoice must mention VAT applicable to it OR mail such VAT instructions to SBQ **
- Sample invoices must be mailed to SBQ if such message appears while giving this processing rule to some of the vendors.
- Sub menu 'Article coding' must be edited carefully as same code will be applied to other invoices getting that product.

7.5 Some examples of summary invoices

Example 1

Splitsing t.b.v. subadministratie:	
BAK/SMEER PRODUCTEN	93,84
BASIS SAUZEN	32,84
DISPOSABLES *	116,13
FRITES EN SNACKS	77,28
GROENTE EN FRUIT DIEPVRIES	23,38
INGREDIENTEN LAAG	127,19
KAARSEN/SERVETTEN *	37,96
OLIE AZIJN ZOETZUUR EN DRESSINGS	5,98
SCHOONM.ART *	40,72
SOEP DROOG EN SMAAKVERSTERKERS	31,80
VLEES/VIS CONS./KOELVERS/DV	17,26
ZOETWAREN EN ZOUTJES	64,02
ZUIVEL PRODUCTEN	392,39



Example 2

Groep	Cmachrijving Sligro artikelgroep	Aant.	Goed	BTW	Totaal
11	KOEK & HANKET GROOTVERBRUIK	4	12,40	0,75	13,15
16	CHIPS EN SNACKS	6	38,50	2,31	40,81
18	BARS EN TABLETTEN SINGLES	4	73,80	4,43	78,23
19	BARS EN TABLETTEN	7	82,95	4,99	87,94
25	SUIKERWERK	2	14,05	0,84	14,89
32	SUIKERWERK SINGLES	15	197,88	11,87	209,75
33	TUSSENDOORTJES	3	43,00	2,58	45,58
37	KOFFIE, CACAO & OPLOSKOFFIE	1	12,50	0,75	13,25
40	THES	1	2,95	0.18	3,13
119	VERPAKKINGSMAT. DISPOS. GROOTV	2	13,00	2,47	15,47
121	FRIS WATER & SAF KLEINVERPAKK.	17	258,36	15,50	273,86
130	ZUIVEL HOUDBAAR	1	11,05	0,66	11.71
133	FRISDRANK	4	22,90	1,38	24,28
140	SUIKER & ZOETSTOFFEN	1	6,90	0,41	7,31
149	REINIGINGSMIDDBLEN	2	6,70	1,27	7,97
177	MELKPRODUKTEN DAGVERS	14	11,66	0,70	12,36
182	IJS EN FUDDING	4	87,25	5,23	92,48
188	SIGARETTEN	139	6686,21		6686,21
189	SHAG	30	1471,16		1471,16
190	SIGAREN	4	192,18		192,18
192	GROENTEN EN FRUIT DAGVERS	2	6,50	0,39	6,89
216	BELEGDE BROODJES EN SANDWICH	30	56,25	3,38	59,63
223	VERSE SAPPEN	5	8,32	0,50	8,82
231	ROKERSBINODIGDHEDEN	2	21,15	4,02	25,17
954	CBL / NGF / ZUIVEL (DRAGERS)	3 -			
960	RETOUR EMBALLAGE	1-			
962	RETOUR EMBALLAGE PET FLES	98-			
	Emballage		35,08-		35,08-
	Afrondingsverschillen			0,02-	0,02-
	Totaal	198	9302,54	64,59	9367,13

Example 3

Splitsing t.h.v. uw administratie			
4 WIJN EN GEDISTILLEERD	119,411	18 VLEESWAREN EN SALADES	16.34
8 ZOETWAREN EN ZOUTJES	17,77	21 NON FOOD HORECA	4,00
10 COSMFTICA	10,35	24 NON FOOD GYERIG	47 40
17 TUINEL, KAAS EN ELEKEN	16,36	N 1 ACOMO 2 I 1900 A-MPRIN AC	



8 Investment coding

8.1 When to use?

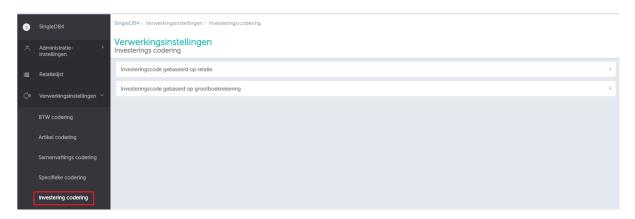
- During the normal course of business, most of the expenses are of routine nature. It's only few times that some
 items of large amount has been bought and that needs to be treated as an investment/asset this feature
 facilitates such accounting treatment
- When certain items need to be booked as investments (book on a balance sheet code)
- When certain relations need to be booked as investments (book on a balance sheet code)

8.2 How it works?

- Based on relations: Certain relations marked here will be booked on the specified balans code as per amount mentioned in setting (i.e. more than € 450, Always)
- Based on account codes: Certain account codes marked here will be booked on the specified balans code as per amount mentioned in setting (i.e. more than € 450, Always)

8.3 Setting

You can go to the 'Processing Settings' from the left hand side options panel. Expanding the option Processing Settings, you will find the Investment Coding option there.



When invoices are processed, all the suggested Investment Codes must be for the balance sheet account codes.

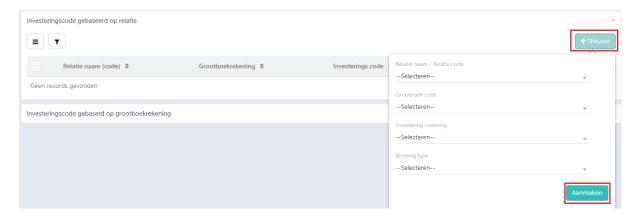
While making the desired changes in the settings option for Investment Code, you have two different approaches to follow.

- Investment code based on Contact
- Investment code based on Account Code
- Investment code based on Contact: -

To add new rule as above, you can use the button '+New' from the Investment code based on Contact section. As shown in the below screen, you will find more options while creating a new rule.



While adding a new rule, you can click on '+New', button and choose the Contact name and account code. For this combination of Contact name and Account code, you can choose the 'Investment code'.



There is one more setting 'Booking Type'. This will give two options

- Always- To book always on the given Investment code
- >450- To book on given Investment code, only if the amount is >450.
- Investment code based on Account Code: -

In this section you can give the investment code which is based on the Account Code. This setting of rule is not contact specific, however this rule will be applied for any contact if the provided Account Code is encountered.



As shown in the above screen, for account code 4520 – [Representaiekosten] the Investment Code 1150 – [Depositorekening] is set. So for all the contacts with 4520 – [Representaiekosten] account code, it will be booked on 1150 – [Depositorekening]

There is one more setting 'Booking Type'. This will give two options

- Always- To book always on the given Investment code
- >450- To book on given Investment code, only if the amount is >450.



8.4 Things to keep in mind

- Based on Account Code: It will be unfair to use option 'always' as there will be no relevance of the selected account code. Bookings on selected account codes will always be booked as investments
- Based on relation: setting mentioned here will overrule the settings on sub menu 'Relation' but as per the selected criteria in column 'Coding rule'.

9 Kostenplaats

9.1 When to use?

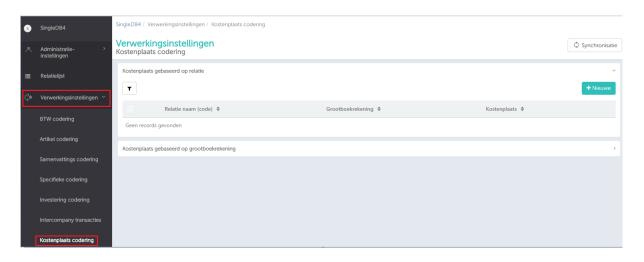
- Cost center wise break of expenses and incomes is desired by the organization and so that cost centers are created
 in their accounting application
- Invoices needs to be booked on a cost code along with the regular accounting treatment

9.2 How it works?

- Cost codes as entered in the system are added to each invoice (apart from other accounting information)
- Invoices are sent to the accounting application along with these cost codes.
- Cost codes need to add in accounting system and then can sync in SBQ.

9.3 Setting

To go to the Cost code settings, you can use the left hand side options panel, there you can find option 'Processing Settings'. Expanding the processing settings option, you will find the Cost Code settings in it.



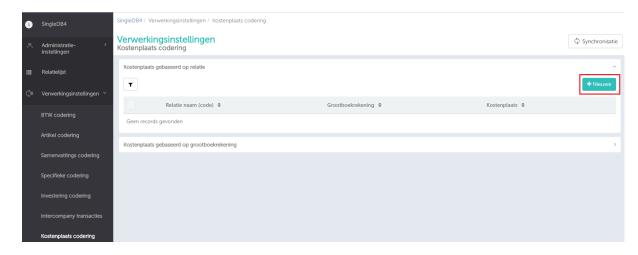
For easy reference, Cost Coding is categorized into two sections-

- Cost Code based on contact-
- Cost code based on account code-



Cost Code based on contact-

This section allows you to set the cost codes for particular account codes, in any specific contact. In this section, the cost code given for any Account code will be limited for that contact only.



While adding a new rule, you can click on '+New', button and choose the Contact name and account code. For this combination of Contact name and Account code, you can choose the 'Cost Code'. On this cost code the amount will be booked.

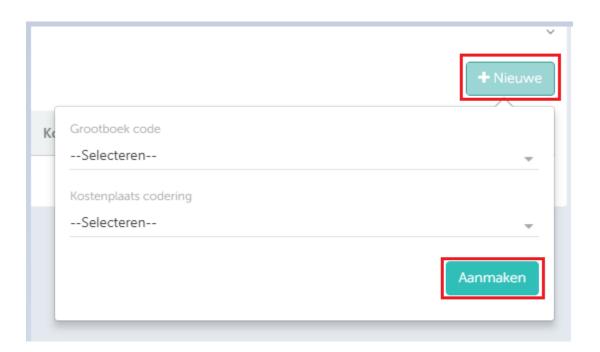
	+ Nieuv
Relatie naam / Relatie code	
Selecteren	•
Grootboek code	
ledere	,
Kostenplaats codering	
Selecteren	,
	Aanmaken





For Contact '1000- CRD to delete' if any of the account codes are coming then those will be processed on the Cost Code '0001', if the settings for account code is set as 'Any'. And if it is set as above for account code 1561 Supplietie, then cost code get applied if Relation + Account code both gets matched.

Cost Code based on Account codes-



9.4 Things to keep in mind

- Codes added to section 'Cost code based on account code' will be leading and they shall overrule codes added to section 'Cost code based on contact'.
- Rule added to account codes will be held final in case there is conflict with rule for relations
 - o E.g. cost code 0050 is added in section 'based on account code' for code '4430 kantinekosten'.
 - Cost code 0040 is also added for relation XYZ which has coding rule 'Article coding' and is booked on many codes along with '4430 kantinekosten'.
 - In this situation cost code 0050 will be applied to all lines booked on code 4430 and rest of the lines will get cost code 0040
- Another example:
 - There is a setting that code 4500 should get cost code 60
 - o Then you make another setting for relation SHELL that it should get cost code 65

5

SMARTBOOQING

- Here, if SHELL is set as Fixed code 4500, then which of above two settings for cost code should be used by system? 1st says 4500 = 60 and 2nd says 4500 = .65
- These are contradicting setting and in such case, system would give importance to Account code setting which is 4500= 60

10 Partner code

10.1 When to use?

- Mostly needed by farmers
- Purpose is to split certain expenses over all/some partners
- When certain expenses are needed to be borne by some/all partners who are involved in the business; such partner codes are assigned along with account codes

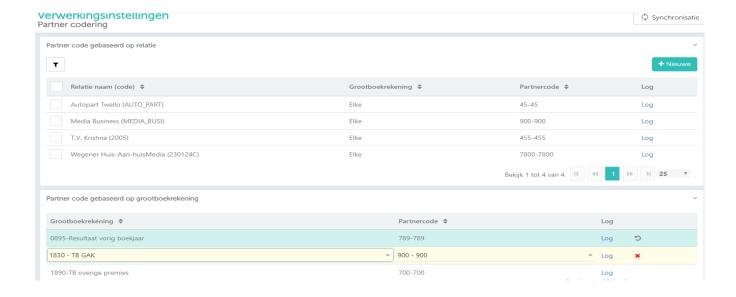
10.2 How it works?

- It is available only for Account view software.
- Partner codes are imported/synchronized from your accounting software into Smartbooqing (Go to tab
 'Processing setting', click on sub menu 'Partner code', click SYNC on top right side)
- Make setting for using these codes (mentioned below)
- Invoices get such partner codes when they are processed
- These partner codes are sent to the accounting application along with rest of the accounting information as usual.

10.3 Setting

 Partner code based on Contact or Account code: select the account from the drop down in column account code or contact and mention the desired partner code in next column.





10.4 Things to keep in mind

- Codes added to section 'Partner code based on Account code' will be leading and they shall overrule codes added to section 'Partner code based on Contact'.
- For example,"
 - There is a setting that code 4500 should get partner code 50.
 - Then you make another setting for relation KPN that it should get partner code 55
 - Here, if KPN is set as Fixed code 4500, then which of above two settings for partner code should be used by system? 1st says 4500 = 50 and 2nd says 4500 = 55.
 - These are contradicting setting and in such case, system would give importance to Account code setting which is 4500= 50



11 Project code

11.1 When to use?


- Purpose is to split certain expenses over all/some projects
- When certain expenses are needed to be allocated to some/all projects of the business, such project codes are assigned along with account codes

11.2 How it works?

- Project codes are imported/synchronized from your accounting software into Smartbooqing (Go to tab
 'Processing setting', click on sub menu 'Project code', click SYNC on top right side)
- Make setting for using these codes (mentioned below)
- Invoices get such project codes when they are processed
- These project codes are sent to the accounting application along with rest of the accounting information as usual.

11.3 Setting

 Project code based on Contact or Account code: select the account from the drop down in column account code or contact and mention the desired project code in next column.



11.4 Things to keep in mind

- Codes added to section 'Project code based on Account code' will be leading and they shall overrule codes added to section 'Project code based on Contact'
- Please see examples mentioned in <u>section 10.1.4</u>



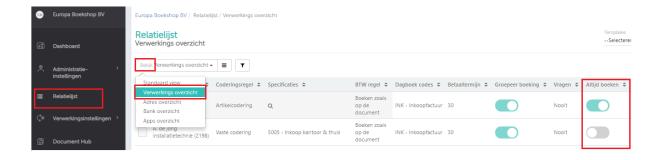
12 Book always

12.1 What this (book always) means?

- General purpose accounting requires that only the invoices are to be accounted for.
- Hence, documents like overview, reminder, specificities, etc. which are indirectly repeated or consolidated copy of invoices; are not to be accounted for.
- These docs are generally treated as 'non-bookables'.
- BUT, in case for any known reason, you need these docs to be considered for accounting then this feature can do that.

12.2 How can I set invoices to be booked always?

- Go to
 - 1) Contact List
 - 2) Processing View
 - 3) check column "Book always"
 - 4) Make ON / OFF



By activating this setting, non – bookable documents falling under this contact will get booked.

12.3 Limitations

- 1. This setting will applicable for contacts, so from invoice details contact must be identified.

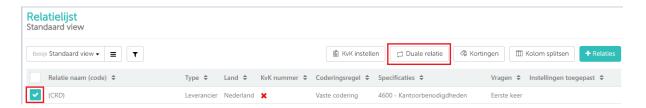
 For limited vendor details, or bad scans, system unable to find out relation, and so can't apply this setting.
- 2. For any reason, if contact could not be identified by the system; then this setting will also won't get applied.
- 3. For duplicate invoices setting will not get applied
- 4. For Overview, reminders documents get booked but verification may need for date, amounts as it might have multiple data on invoice





13 Dual Contact Settings

Smartbooqing provides an additional setting for the contacts where it can change the type by keeping the same details of that contact as it is. In order to go to this setting you can go to the Contact list >> Select any of the checkbox in front of contact>>Dual contact.



With this setting you can setup the keywords, which if received on the invoice then they should be booked as how and on which relation (you can select from dropdown), as shown in the below screen-



If you would like to add some more keywords you can click on + icon and add the keywords and contact. For the set of keywords you can select the contact from dropdown.

SMARTBOOQING



14 Column splitting (extra lines per article)

14.1 What do we mean by column splitting and why it is required?

- SBQ does line processing by reading the article table on invoices. This is the table like part on invoice where all the article sold by the supplier are listed along with its details like quantity, price per article, vat, amount without vat, amount after vat etc.
- From this article table, SBQ reads only those values / columns which are required for processing. They are
 - Article description (this is the keyword for coding the lines)
 - Vat code / vat amount
 - Amount without vat/amount after vat
- Above is what, most of the invoices need for recording these invoices on line level, in the books of accounts.
- But, our ongoing assessment of advanced document processing revealed that some invoices are made more elaborate to provide break up of additional associated costs/deductions and these amounts are quite important for recording these booking lines.
- Hence, we decided to expand our column reading to following values
 - More than one vat % (vat 0, vat 6, vat 21)
 - Discounts (for both type of discounts normal trade discounts and payment discounts)
 - Packaging costs (Emballage)
 - Commissions (provisie)
- In short, for eligible invoices, SBQ will read additional columns as mentioned above and accounting conditions for booking these values will be available on contact list.

14.2 Are all invoices/contacts available for 'column splitting'?

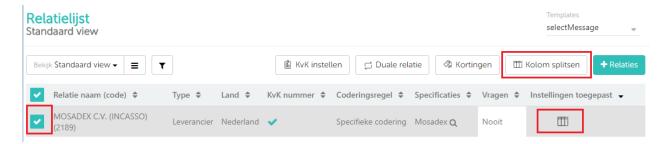
- Answer to above is 'no'.
- Why?
 - o In the back end, SBQ studies the invoices and activates the particular company for column reading provided those columns can be extracted by our OCR technology.
 - Pre-requisites for OCR of columns
 - All columns must be consistent and vertical (see example in para 13.1.5)
 - It's only a single table of article lines and not more than one table or not a table within the table. (See example in para 13.1.5)
- Column splitting makes sense only if our OCR can read it and that's why activation of such invoices is controlled by our back end.
- In case there are invoices/contacts which needs to be activated for column splitting, please send those samples invoices by mail to Support@smartbooqing.com



14.3 How to set up column splitting?

- Go to Contact list → Select the contact → Click on button "Column Splitting".
- Symbol is shown for activated column setting in last column Settings applied .
- Set up the following
 - o First three columns are non-editable. They are set up in the back end.
 - Set up the account code where value in respective column should be booked
 - o Booking approach:
 - Book as it is: positive amounts will be booked positive and negative as negative
 - Reverse sign: positive amounts will be booked negative and negative as positive. Should be used when you need to subtract discounts from the invoice amounts.
 - o Review Comment: choose if these lines are to be shown on Review page.

Pic 1: Contacts where you see 'column splitting' ON

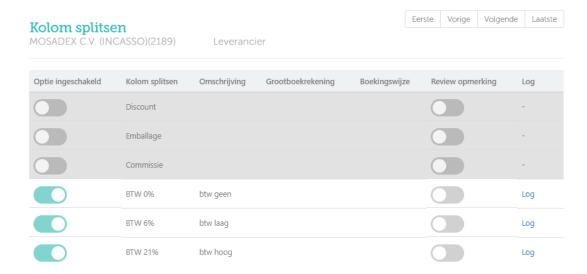


Zoomed picture of last column from above picture





Pic 2: screen of settings



14.4 How will booking lines get created?

- Each value of each column that is set up, will be created as separate booking line e.g. each line on invoice table has an amount, vat 6%/ 9%, vat 21%, discount, packaging, then 4 different booking lines will be created (one each for each vat%, one for packaging and one for discount).
- While exporting to accounting system, these lines will be exported in grouped manner depending on contact's setting for 'grouping'.

14.5 Examples of invoice formats that are eligible for column splitting

<u>OK</u>

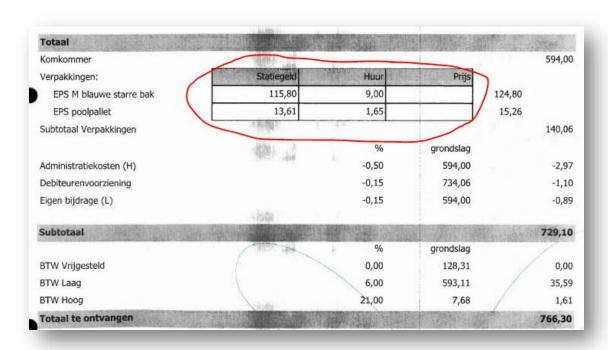
Factuur type	Totaal incl BTW	BTW Laag	BTW Hoog	BTW Totaal	Betalingskorting	
Goederen	9.183,10	517,47	7,15	524,62	173,25	
Goederen	7.582,04	428,74	1,34	430,08	143,12	
Goederen	6.425,43	363,71	0,00	363,71	121,27	
Goederen	7.353,10	414,44	5,43	419,87	138,66	
Korting	-36.209,96	-2.040,14	-29,06	-2.069,20	-682,82	
Goederen	9.797,91	544,62	30,63	575,25	184,51	
Goederen	5.353,95	303,06	0,00	303,06	101,04	
Goederen	12.384,13	694,45	20,06	714,51	233,44	
Goederen	216,86	12,27	0,00	12,27	4,10	
Goederen	10.808,46	608,59	9,81	618,40	203,79	
Goederen	6,467,74	365.08	3,18	368,26	122,00	



<u>OK</u>

Omschrijving	Brutoprijs	Korting	Accijns	Nettobedrag	BTW	Emballage
verdatum 14.03.2014 Aflev 2003	erbonnr.: 086486	Uw orde	er:			
AFFLIGEM Dubbel 24x30cl	21,68	2,00-	3,42	19,68	1	3,90
PALM Fust 20L	57,50	7,50-	7,59	100,00	1	60,00
AFFLIGEM Triple 24x30cl	25,52	2,00-	3,42	23,52	1	3,90
RIVELLA 28x20cl	19,42	3,50-	0,43	15,92	2	5,00
COCA-COLA 24x20cl	12,41	3,25-	0,36	91,60	2	50,00
COCA-COLA Light 24x20cl	12,41	3,25-	0,36	45,80	2	25,00
SPRITE 24x20cl	12,41	3,25-	0,36	9,16	2	5,00
FANTA Orange 24x20cl	12,41	3,25-	0,36	9,16	2	5,00
FANTA Cassis 24x20cl	16,15	3,25-	0,36	12,90	2	5,00
SCHWEPPES Bitter Lemon 24x20cl	14,74	3,25-	0,37	22,98	2	10,00

Not OK



14.6 Limitations

- Only for contacts with processing rules 'article coding' and 'specific coding'
- Is available only if the company is activated in the back end
- Only following extra columns covered at the moment
 - More than one vat % (vat 0, vat 6, vat 21)
 - o Discounts (for both type of discounts normal trade discounts and payment discounts)
 - o Packaging costs (Emballage)
 - o Commissions (provisie)
- Not all invoices, which need to read multiple columns, can be activated.



15 Discount and other lines (extra lines per invoice)

15.1 When this function shall be used?

Background:

- SBQ reads basic amounts from the invoice's totals i.e. amount before vat, vat amount and amount after vat.
- o Sometimes, there are additional charges or deductions that also need to be accounted for.
- They will go unaccounted, if SBQ doesn't read them. That's why this feature is presented to define such additional charges or deductions which can be applied against invoices of particular contacts.
- When certain deduction or additions are to be made for invoices of certain contact then this setting is useful.
- Following can be set up using this function
 - Discounts (as a fixed amount or as %)
 - o Payment discounts (as a fixed amount or as %)
 - Any fixed addition / deduction
 - Amount differences (Discrepancy amount)
 - Total amount of articles on invoice do not match with amount including vat.
 - Mathematical inaccuracy the invoice e.g. addition of amount excluding vat and vat amount is not equal to amount including vat.
- At the end of normal booking lines of the invoice; system will add extra booking line for the selected criteria under this setting.
- Note: this function is available for all contacts with any processing rule.

15.2 How to use?

- Go to Contact list → select contact → click on button Discount. (pic. 1 below)
- Symbol is shown for activated discount setting in column Settings applied.
- Set up the following

15.3 Discrepancy amount

- When to use is mentioned in para above.
- Set up the account code where this discrepancy amount must be booked.

15.4 Fixed amount

- Choose the amount (not %)
- Apply rule on invoices whether to apply this for all invoices / only for invoices with positive amounts / only invoices with negative amounts
- o Booking approach:
 - Reduce: Selected amount will get deducted from invoice total (Incl. vat) amount
 - Increase: Selected amount will get added in invoice total (Incl. vat) amount
- On Review comment: choose if these lines are to be shown on Review page.

15.5 Percentage:

- Everything is same as above except an additional condition mentioned below
- choose the % (not amount)
- Apply setting on: based in the selection, system will apply the selected amount / % on the 'amount including vat' or the 'amount excluding vat'.
- E.g. 5% discount is to be applied

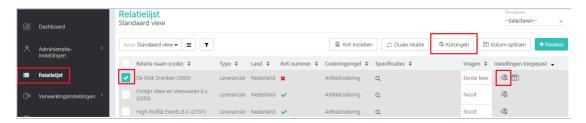
Apply on 'incl. vat amount'	Apply on 'excl. vat amount'				
Excl. vat 100	Excl. vat 100				



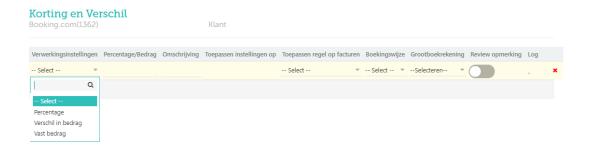


Vat	21	Vat	21_
Incl. vat	121	Incl. vat	121
Discount	6.05 (5% on 121)	Discount	5.00 (5% on 100)

Pic 1 (contact list where this setting is present)



Pic 2 (parameters that can be set up)



15.6 Limitations

- Actual discount mentioned on the invoice is not taken by system. Only calculated value as per % mentioned in the setting is applied.
- Only % can be entered for 'percentage'. No amounts.
- Only amounts can be entered for 'fixed amount' setting. No %.
- No vat is applied on any of these three extra lines.
- For finding 'discrepancy', system checks total amount of articles line only with amount including vat. Not with amount excluding vat, which can be the case on some occasions.

SMARTBOOQING



16 Inter-company transactions

16.1 When to be used

- Company A gets an invoice but full/ part of the cost belongs to Company B, which might be somewhere related to Company A (subsidiary / holding)
- In short, an invoice received by company A must be partly charged to company B; then it is settled via courant accounts maintained by both the companies and such bookings must be posted in both the company's administrations. Company A will have as receivable from company B and company B will have payable to company A.

16.2 How this works?

- Company A gets the invoice
- It decides the amount to be borne by company B
- Posts the accounting entry in own books and charges the decided amount on courant account of B and rest amount is booked to its own costs.
- In turn company B also has to post the entry in their books for the share of amount to be paid to company A.

16.3 How this works in SBQ

- Based on the setting; SBQ automatically decides whether the particular invoice must be partly / completely charged to one/more administrations.
- And then such single invoice/some lines are added into multiple administrations that are connected for RC bookings.

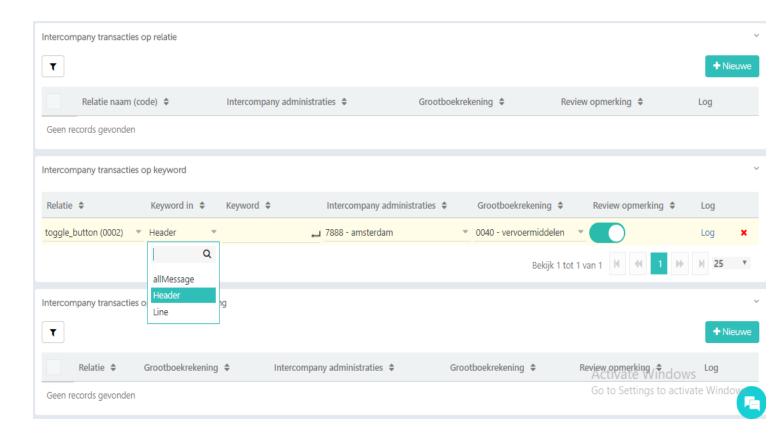
16.4 SBQ Setting

[Select admin → Processing settings → Intercompany transactions]

- SBQ must know which invoice to be split into multiple admin, for which it has 3 methods
 - o Keywords
 - Indicate the KWs present only on 1st half and only on 1st page of the document).
 - Has two options: to book full invoice (KW in header) and to book only few lines (KW in lines)
 - Relation (in case full relation must be booked in another admin)
 - Account code (in case bookings on certain account codes must be transferred to another admins)



SMARTBOOQING



16.5 Limitations

- Currently available only for administrations working with Twin field
- Keyword must be present in specified area
 - Header KW: only on 1st half of 1st page
 - o Line KW: only within article lines that are read by SBQ
- Relation which needs to be booked in target admin; must be present in both the admins i.e. source admin and target admin.




16.6 Some examples

No Problem – header KW on 1st half of 1st page. Full invoice will be booked on RC





Problem – header KW outside 1st half of 1st page.







No problem: KW on 1st half of 1st page



Problem

KW not present in article lines (lines without amounts are not recognized as articles)

Neither it is present on 1st page of invoice

Example below- not correct: the invoice below must be booked full on RC, but the resoective KW is on 2nd page



Factuurnummer Factuurdatum

1294946 20 juni 2013



Blad 2/3

44,00

In rekening gebrachte voorschotten

Totaal in rekening gebracht van 1-6-2012 t/m 31-5-2013 : 528,00 (waarvan 89,24 BTW)

april 44,00 augustus 44,00 septen 44,00 oktober 44,00 november 44,00 december 44,00 januari 44,00 februari 44,00 juni 44,00 juli 44,00 44,00

Specificatie: Jaarafrekening 1 juni 2012 - 1 juni 2013

Bedrijf	Omschrijving	Beginstand	Eindstand	Van	Tot	Verbruik of aantal	Prijs per eenheid	Bedrag	BTV
C	26								
Ea	ancode: 871691203000735923	Julianastraat 68, 770	1GN DEDEN	SVAART					
	Verbruik gas m3	191.414	197.620	1-6-2012	1-6-2013	6.206			
	Calorisch gecorrigeerd verbr	uik 6.206 x correctiefac	ctor 0,99951			6.203			
14	Gas transport vastrecht			1-6-2012	1-10-2012	120	0,05000	6,00	19%
14	Gas transport vastrecht			1-10-2012	1-6-2013	240	0,05000	12,00	21%
14	Gas transport capaciteitskos	ten		1-6-2012	1-10-2012	120	0,88278	105,93	19%
14	Gas transport capaciteitskos	ten		1-10-2012	1-1-2013	90	0,88278	79,45	21%
14	Gas transport capaciteitskos	ten		1-1-2013	1-6-2013	150	0,99306	148,96	21%
14	Aansluitbijdrage kleinverbruil	k netbeheer		1-6-2012	1-10-2012	120	0,14025	16,83	19%
14	Aansluitbijdrage kleinverbruil	k netbeheer		1-10-2012	1-1-2013	90	0,14025	12,62	21%
14	Aansluitbijdrage kleinverbruil	k netbeheer		1-1-2013	1-6-2013	150	0,11792	17,69	21%
						Netwerkko	sten Gas	399,48	
14	Gas meterkosten			1-6-2012	1-10-2012	120	0,13667	16,40	19%
14	Gas meterkosten			1-10-2012	1-1-2013	90	0,13667	12,30	21%
14	Gas meterkosten			1-1-2013	1-6-2013	150	0,13975	20,96	21%
						Ver	huur Gas	49,66	

Totaal Gas 871691203000735923

449,14

Verklaring bedrijfsnummers

= N.V. RENDO = RENDO Beheer B.V. 1062



16.7 Settings required in Twin field

Setting in base administration

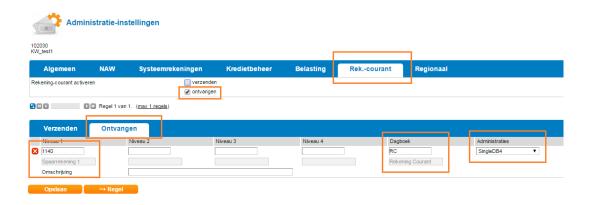
[Algemeen =>Administratie=>Instellingen=>Rek.-Courant]



	Algemeen	NAW	Systeemreke	eningen	Kredietbeheer	Ве	lasting	Rekco	urant	Regionaal
Reke	ning-courant activeren			verzenden ontvangen						
	0 = 00	Regel 1 van	7. (<u>max 1 reqels</u>)							
	Verzenden	Ontvan	gen							
1	Niveau 1		Niveau 2	Niv	eau 3	Niv	eau 4		Administrat	ties
❷ 1	135								KWT1	▼
E	rieslandCampina H.E									
c	Omschrijving									
	Opslaan	=+ Regel								

Setting in target administration

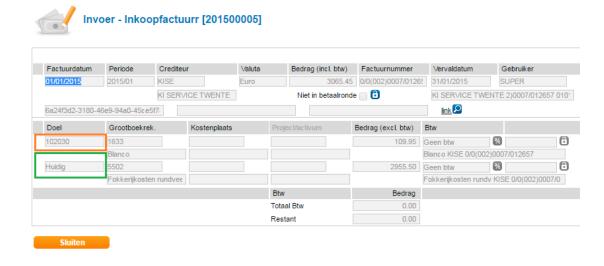
[Algemeen =>Administratie=>Instellingen=>Rek.-Courant]





16.8 What you will see in Twin field

Booking in base administration [Boekhouding=>Overzichten=>Boekingsregels=>Crediteuren =>Factuurnr.]



Booking in target administration

[Boekhouding=>Overzichten=>Boekingsregels=>Invoerverslag=>Openen=>Volgende]



Invoer - Rekening Courant [201500002]

